

For spot spraying, tree spraying, and livestock spraying at pressures from 30 PSI to 800 PSI.

To operate spray gun, handle is rotated 360° from shutoff to maximum flow position. As handle is turned, spray changes from initial cone spray through intermediate cone spray to straight stream. Spray tips are interchangeable orifice discs made of corrosion- and erosionresistant stainless steel.

AA143

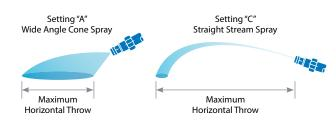
Overall length 22¹/4", weight 1.25 pounds and only available in aluminum. Inlets are available with ³/₄" or GH (garden hose) female threads.

A A 1 4 3 - A L - 3 / 4 - 6

A A 1 4 3 - A L - G H - 6

To order orifice disc only, specify orifice

HOW TO ORDER





| | | | LIQUID PRESSURE IN PSI | | | | |
|------------------|------------------------|------------------------|------------------------|------|---------|------|--|
| GUNJET NUMBER | ORIFICE DISC NUMBER | PERFORMANCE | 100 | PSI | 800 PSI | | |
| | | A | c | A | c | | |
| | | Capacity (GPM) | .36 | .36 | 1.0 | 1.0 | |
| AA143-AL-*-2 | D2 | Max. Vert. Throw (ft) | — | 22 | _ | 26 | |
| | | Max. Horiz. Throw (ft) | 10 | 33 | 11 | 35 | |
| | | Capacity (GPM) | .82 | .82 | 2.3 | 2.3 | |
| AA143-AL-*-4 | D4 | Max. Vert. Throw (ft) | — | 27 | _ | 32 | |
| | | Max. Horiz. Throw (ft) | 10 | 36 | 11 | 40 | |
| | | Capacity (GPM) | 1.7 | 1.8 | 4.9 | 5.1 | |
| AA143-AL-*-6 | D6 | Max. Vert. Throw (ft) | — | 33 | — | 38 | |
| | | Max. Horiz. Throw (ft) | 10 | 46 | 11 | 54 | |
| | | Capacity (GPM) | 2.8 | 3.3 | 8.1 | 9.4 | |
| AA143-AL-*-8 | D8 | Max. Vert. Throw (ft) | — | 35.5 | _ | 42 | |
| | | Max. Horiz. Throw (ft) | 10 | 54 | 11 | 60 | |
| AA143-AL-*-10 | | Capacity (GPM) | 3.9 | 4.9 | 11.2 | 13.9 | |
| | D10 | Max. Vert. Throw (ft) | _ | 37.5 | _ | 44.5 | |
| | | Max. Horiz. Throw (ft) | 10.5 | 55 | 12 | 62 | |

*Inlet size ¾" or GH.

AA18

D 2

disc number.

Overall length 20", weight 1 pound, aluminum. ¼ NPT (F) inlet connection. Also available in brass.

| GUNJET ORIFICE DISC PERFORMA NUMBER NUMBER | | | | LIQUID PRES | D PRESSURE IN PSI | | | |
|---|------------------------|------------------------|---------|-------------|-------------------|------|--|--|
| | | PERFORMANCE | 100 PSI | | 800 PSI | | | |
| | | | A | C | Α | c | | |
| | | Capacity (GPM) | .45 | .47 | 1.3 | 1.3 | | |
| AA18-AL2 | D2 | Max. Vert. Throw (ft) | — | 22 | — | 26 | | |
| | | Max. Horiz. Throw (ft) | 10 | 33 | 11 | 35 | | |
| | | Capacity (GPM) | .92 | .94 | 2.6 | 2.7 | | |
| AA18-AL4 | AA18-AL4 D4 | Max. Vert. Throw (ft) | _ | 27 | — | 32 | | |
| | Max. Horiz. Throw (ft) | 10 | 36 | 11 | 40 | | | |
| | | Capacity (GPM) | 1.9 | 2.0 | 5.3 | 5.8 | | |
| AA18-AL6 | D6 | Max. Vert. Throw (ft) | _ | 30 | _ | 36 | | |
| | | Max. Horiz. Throw (ft) | 10 | 45 | 11 | 50 | | |
| | | Capacity (GPM) | 3.1 | 3.4 | 8.6 | 9.4 | | |
| AA18-AL8 D8 | D8 | Max. Vert. Throw (ft) | _ | 32 | _ | 39 | | |
| | | Max. Horiz. Throw (ft) | 10 | 46 | 11 | 51 | | |
| | | Capacity (GPM) | 3.9 | 4.8 | 11.2 | 13.6 | | |
| AA18-AL10 | D10 | Max. Vert. Throw (ft) | _ | 33 | _ | 40 | | |
| | | Max. Horiz. Throw (ft) | 10.5 | 49 | 12 | 54 | | |

HOW TO ORDER

AA18-AL2 Aluminum

A A 1 8 - 2

Brass

D 2

To order orifice disc only, specify orifice disc number.

| S | |
|-----------|---|
| z | |
| \supset | |
| G | A |
| ≻ | F |
| A | A |
| 8 | |
| D | |
| S | F |



A A 2

Overall length 24", weight 3.5 pounds, brass. ³/₄" garden hose thread (F) inlet connection. Also available in aluminum as GunJet AA2-AL, weight 1.25 pounds.



AA2A

Overall length 15", weight 2.5 pounds, brass. ¾" garden hose thread (F) inlet connection. Also available in aluminum as GunJet AA2A-AL, weight 1 pound. Same design as GunJet AA2.



HOW TO ORDER

A A 2 - 2 0

Brass

A A 2 - A L 2 0 Aluminum

A Y - S S 2 0

To order orifice disc only, specify orifice disc number.

| | | | LIQUID PRESSURE IN PSI | | | | |
|------------------|------------------------|------------------------|------------------------|-----|---------|-----|--|
| GUNJET NUMBER | ORIFICE DISC NUMBER | PERFORMANCE | 100 PSI | | 800 PSI | | |
| | | | A | c | A | c | |
| | | Capacity (GPM) | .53 | .90 | 1.5 | 2.5 | |
| AA2-20 | AY-SS 20 | Max. Vert. Throw (ft) | — | 25 | — | 33 | |
| | | Max. Horiz. Throw (ft) | 6 | 35 | 8 | 42 | |
| | | Capacity (GPM) | .79 | 1.4 | 2.2 | 4.0 | |
| AA2-30 | AY-SS 30 | Max. Vert. Throw (ft) | — | 27 | — | 34 | |
| | | Max. Horiz. Throw (ft) | 7 | 38 | 9 | 45 | |
| AA2-45 AY-SS 45 | Capacity (GPM) | 1.2 | 2.3 | 3.4 | 6.5 | | |
| | AY-SS 45 | Max. Vert. Throw (ft) | — | 30 | — | 36 | |
| | | Max. Horiz. Throw (ft) | 8 | 41 | 9 | 48 | |
| | Capacity (GPM) | 1.6 | 3.6 | 4.5 | 10 | | |
| AA2-60 | AY-SS 60 | Max. Vert. Throw (ft) | — | 32 | — | 40 | |
| | | Max. Horiz. Throw (ft) | 9 | 44 | 10 | 52 | |
| | | Capacity (GPM) | 2.3 | 4.9 | 6.7 | 14 | |
| AA2-90 | AY-SS 90 | Max. Vert. Throw (ft) | — | 35 | — | 44 | |
| | | Max. Horiz. Throw (ft) | 10 | 47 | 12 | 57 | |
| | | Capacity (GPM) | 3.2 | 6.4 | 9.0 | 17 | |
| AA2-120 | AY-SS 120 | Max. Vert. Throw (ft) | — | 37 | _ | 48 | |
| | | Max. Horiz. Throw (ft) | 11 | 49 | 13 | 62 | |
| | | Capacity (GPM) | 4.7 | 11 | 13 | 31 | |
| AA2-180 | AY-SS 180 | Max. Vert. Throw (ft) | _ | 37 | - | 48 | |
| | | Max. Horiz. Throw (ft) | 12 | 49 | 14 | 62 | |





AA43 GUNJET



Designed and built for heavy-duty service. Stem extends through extension to valve seat located directly behind orifice disc for drip-free shutoff and instant operating response. Convenient trigger-lock for continuous spraying.

- Number AA43L for operating pressures up to 200 PSI.
- Number AA43H for operating pressures up to 800 PSI.
- Trigger handle control: All models have ½" NPT or BSPT (F) inlet connections.
- Exposed packing nut for easy adjustment of packing.
- · Available in aluminum or brass.

43L & 43H

| MODEL NUMBER | OPERATING PRESSURE RANGE (PSI) | MATERIAL | OVERALL LENGTH (INCHES) |
|-----------------|--------------------------------------|----------|----------------------------|
| AA(B)43L-AL | Up to 200 | Aluminum | 22 |
| AA(B)43H-AL | 200-800 | Aluminum | 22 |
| | | | (B) = BSPT |

HARDENED STAINLESS STEEL TYPE D ORIFICE DISCS

Choose one of five interchangeable orifice disc capacities. Other sizes may be available upon request. Discs are corrosion and erosion-resistant.



HARDENED STAINLESS STEEL TYPE DX-HSS SPRAY TIPS



For spraying trees and other applications where maximum spray throw is required.

| 43A | |
|-------|---------|
| MODEL | OPERATI |

| MODEL NUMBER | PRESSURE RANGE (PSI) | MATERIAL | LENGTH (INCHES) |
|-----------------|-------------------------|----------|--------------------|
| AA(B)43LA-AL | Up to 200 | Aluminum | 13 |
| AA(B)43HA-AL | 200-800 | Aluminum | 15 |

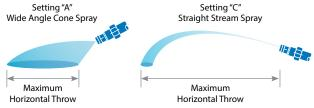
(B) = BSPT



Types 43LC-1/2 and 43HC-1/2 have $\frac{1}{2}$ " NPT (F) outlet connections. Inlet connections are $\frac{1}{2}$ " NPT or BSPT (F).

43LC-1/2 & 43HC-1/2

| MODEL NUMBER | PRESSURE | | OVERALL LENGTH (INCHES) |
|-----------------|-----------|-------|----------------------------|
| AA(B)43LC-1/2 | Up to 200 | Brass | 0 |
| AA(B)43HC-1/2 | 200-800 | Brass | 8 |
| | | | (B) = BSPT |
| C " | | C | "" |



As trigger is drawn back, valve moves from shutoff position to initial wide angle spray, to continuously narrower cone sprays, to final straight stream. Knurled ring behind trigger is adjustable to stop trigger at any desired position.

HOW TO ORDER

A A (B) 4 3 L - A L 4 (Aluminum)

Specify complete GunJet spray gun number and material.

| | ORIFICE | | LIQUID PRESSURE IN PSI | | | | | | | | | |
|--------------------------------|------------------------|------------------------|------------------------|------|------|-------|------|------|------|------|------|-------|
| | DISC PERFORMANCE | PERFORMANCE | 40 | PSI | 100 |) PSI | 200 | PSI | 400 | PSI | 80 | 0 PSI |
| | NUMBER | | A | c | Α | C | A | c | Α | c | A | c |
| | | Capacity (GPM) | .29 | .30 | .45 | .47 | .64 | .66 | .90 | .94 | 1.3 | 1.3 |
| AA(B)43L-AL2 AA(B)43H-AL2 | D2 | Max. Vert. Throw (ft) | _ | 22 | — | 22 | — | 23 | _ | 24 | _ | 26 |
| AA(D)43N-ALZ | | Max. Horiz. Throw (ft) | 10 | 32 | 10 | 33 | 10 | 34 | 10.5 | 35 | 11 | 35 |
| | | Capacity (GPM) | .60 | .61 | .92 | .94 | 1.3 | 1.3 | 1.8 | 1.9 | 2.6 | 2.7 |
| AA(B)43L-AL4 AA(B)43H-AL4 | D4 | Max. Vert. Throw (ft) | _ | 26 | — | 27 | _ | 28 | _ | 30 | _ | 32 |
| AA(D)43N-AL4 | | Max. Horiz. Throw (ft) | 10 | 36 | 10 | 36 | 10.5 | 37 | 11 | 39 | 11 | 40 |
| | | Capacity (GPM) | 1.2 | 1.3 | 1.9 | 2.0 | 2.7 | 2.9 | 3.8 | 4.1 | 5.3 | 5.8 |
| AA(B)43L-AL6 AA(B)43H-AL6 | D6 | Max. Vert. Throw (ft) | _ | 31.5 | _ | 33 | _ | 34.5 | _ | 36.5 | — | 38 |
| AA(D)45H-ALO | | Max. Horiz. Throw (ft) | 10 | 44 | 10 | 45 | 10.5 | 46 | 11 | 48 | 11 | 50 |
| | | Capacity (GPM) | 2.0 | 2.5 | 3.1 | 3.4 | 4.4 | 4.8 | 6.2 | 6.8 | 8.8 | 9.6 |
| AA(B)43L-AL8 AA(B)43H-AL8 | D8 | Max. Vert. Throw (ft) | — | 33 | _ | 35.5 | _ | 38 | — | 40.5 | _ | 42 |
| MA(D/4511-ALO | Max. Horiz. Throw (ft) | 10 | 45 | 10 | 46 | 10.5 | 47 | 11 | 49 | 11 | 51 | |
| | | Capacity (GPM) | 2.6 | 3.2 | 4.1 | 5.0 | 5.8 | 7.1 | 8.2 | 10 | 10.2 | 14. |
| AA(B)43L-AL10 AA(B)43H-AL10 | D10 | Max. Vert. Throw (ft) | — | 35 | _ | 37.5 | _ | 40 | _ | 42.5 | _ | 44. |
| ALIO | | Max. Horiz. Throw (ft) | 10 | 46 | 10.5 | 49 | 11 | 50 | 11.5 | 52 | 12 | 54 |



25660

- Interchangeable nozzle tips are colorcoded for easy identification of nozzle tip size.
- Nozzle tips provide a 45° full cone "showerhead" spray pattern.
- Convenient trigger lock for continuous spraying.
- Options available: hose shank swivel for inlet connection and extension wand and adapters for low-volume and spot spraying.
- Maximum operating pressure of 200 PSI.
- Made of Nylon with FKM O-rings and stainless steel springs.



| MODEL | NOZZLE TIP | CAPACITY (GPM) AT VARIOUS PRESSURE* | | | | | | | |
|-----------|-----------------|-------------------------------------|-------|-------|-------|--------|--------|--------|--|
| NUMBER | NUMBER | 2 PSI | 4 PSI | 6 PSI | 8 PSI | 10 PSI | 15 PSI | 20 PSI | |
| 25660-1.5 | CP25670-1.5-NY | 1.4 | 1.9 | 2.3 | 2.6 | 2.9 | 3.4 | 4.0 | |
| 25660-3.0 | CP25670-3.0-NYB | 2.0 | 2.7 | 3.2 | 3.6 | 4.1 | 4.9 | 5.6 | |
| 25660-4.0 | CP25670-4.0-NY | 2.3 | 3.1 | 3.7 | 4.3 | 4.7 | 5.6 | 6.4 | |

*Pressure measured at spray nozzle. For gun without spray tip, order 25660-0.

CP22664-PP Straight Adapter

25990 Swivel



25657-NYB Adapter 22665 15" or 24" Extension Wand



25990 SWIVEL

Allows operator to concentrate on application without hose interference. 3^{m} (M) NPT connection with $\frac{1}{2}$ hose shank. Maximum pressure 150 PSI.

25657-NYB ADAPTER

Replaces shower nozzle to allow extension wand or standard TeeJet tip to be attached directly to lawn spray gun. 34" (F) GHT inlet with 11/16"-16 TeeJet thread outlet. Maximum pressure 150 PSI. See page 177 for adjustable ConeJet[®] nozzles.

22665 EXTENSION WAND

For low volume and spot spraying applications. Available in both 15" and 24" lengths, the extension fits on 25657-NYB adapter. Maximum pressure 150 PSI.

CP22673-PP & CP22664-PP ADAPTERS

Used for attaching standard TeeJet tips or adjustable ConeJet nozzles. See page 177 for adjustable ConeJet nozzles.



PW4000A

The model PW4000A GunJet is a durable high-pressure spray gun that offers comfort and control. Trigger locks into an off position to prevent accidental discharge. The PW4000A operates at up to 4,000 PSI and provides flow rates up to 10 GPM. Liquid temperatures up to 300°F. Available with ¼" or ¾" NPT or BSPT inlet and outlet connections.

A A 3 0 A

Maximum pressure rating of 1,500 PSI with 5 GPM up to 200°F and ¼" (F) NPT or BSPT inlet thread. Materials including Nylon handles and trigger guards, forged brass valve bodies, Buna-N or FKM stem seals, PTFE valve seats and stainless steel working parts mean long, productive equipment life.

HOW TO ORDER

(B)=BSPT

See page 176 for extensions.

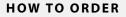
AA23L-7676

The AA23L-7676 GunJet spray gun (shown above) is also available without extension as GunJet spray gun AA23L. Flow rates up to 5 GPM. Maximum operating pressure of 250 PSI. Inlet 1/4" NPS (M) thread. Strong aluminum alloy body. When used with extension, the valve stem extends through the entire extension length for drip-free shutoff immediately behind the spray tip. Accommodates all interchangeable TeeJet spray tips.

| GUNJET NUMBER | EXTENSION LENGTH (IN) |
|---------------|-----------------------|
| AA23L | Without Extension |
| AA23L-7676-8 | 8 |
| AA23L-7676-18 | 18 |
| AA23L-7676-24 | 24 |
| AA23L-7676-36 | 36 |
| AA231-7676-48 | 48 |

HOW TO ORDER

A A 2 3 L



(B) PW 4000A 3/8" inlet and 1/4" outlet

(B) PW4000A-1/4x1/4¹/4" inlet and outlet

(B) P W 4 0 0 0 A - 3 / 8 x 3 / 8 %" inlet and outlet

(B)=BSPT

AA30L-PP

This version of the standard AA30L GunJet spray gun is constructed of polypropylene for excellent corrosion resistance. The maximum pressure rating is 150 PSI with flow rates up to 5 GPM. Liquid inlet connection available in ¼" (F) NPT or BSPT. Wetted parts are polypropylene, stainless steel and FKM.



A A (B) 3 0 L - P P

(B)=BSPT



AA30L-22425

The AA30L-22425 GunJet spray gun (shown above) is also available without extension as GunJet spray gun AA30L. Flow rates up to 5 GPM. Maximum operating pressure of 250 PSI. Outlet connection is ¹/₁₆"–16 TeeJet thread. Body and trigger molded of tough Nylon. When used with extension, the valve stem extends through the entire extension length for drip-free shutoff immediately behind the spray tip. Accommodates all interchangeable TeeJet spray tips.

| GUNJET NUMBER | EXTENSION LENGTH (IN) |
|-------------------|-----------------------|
| AA(B)30L-1/4 | Without Extension |
| AA(B)30L-22425-8 | 8 |
| AA(B)30L-22425-18 | 18 |
| AA(B)30L-22425-24 | 24 |
| AA(B)30L-22425-36 | 36 |
| AA(B)30L-22425-48 | 48 |

HOW TO ORDER

A A (B) 3 0 L - 1 / 4 (B)=BSPT





TriggerJet spray guns



50800

The 50800 TriggerJet spray gun is a lightweight spray gun designed for use with backpack, canister or other lowpressure sprayers. The TriggerJet is made of molded polypropylene for excellent chemical resistance and durability.

- Available with 15" polypropylene or 21" aluminum extension wand.
- Available with 38720-PPB-X18 or X26 adjustable ConeJet[®] tips with a 30° offset.
- Trigger lock permits locking gun in an open position for continuous flow.
- Maximum operating pressure of 100 PSI.
- ¹/₄" or ³/₈" hose shank connection.
- Approximate max. hose O.D. 1/2".
- Polypropylene strainer located inside handle to prevent tip clogging.

| MODEL NUMBER | DESCRIPTION | INLET CONNECTION | TIP NUMBER |
|---------------------|-----------------------------|----------------------|---------------|
| 50800-15-PP-300 | | 1/4" Hose Barb Inlet | |
| 50800-15-PP-406 | 15" Polypropylene Extension | ¾" Hose Barb Inlet | |
| 50800-21-AL-300 | | 1/4" Hose Barb Inlet | |
| 50800-21-AL-406 | 21" Aluminum Extension | 3%" Hose Barb Inlet | 38720-PPB-X18 |
| 50800-15-PP-300-X26 | | 1/4" Hose Barb Inlet | |
| 50800-15-PP-406-X26 | 15" Polypropylene Extension | 3%" Hose Barb Inlet | |
| 50800-21-AL-300-X26 | | 1/4" Hose Barb Inlet | 38720-PPB-X26 |
| 50800-21-AL-406-X26 | 21" Aluminum Extension | ¾" Hose Barb Inlet | |
| CP50786-PP-300 | | ¼" Hose Barb Inlet | |
| CP50786-PP-406 | Replacement Inlet Fitting | ¾" Hose Barb Inlet | |



50800 TRIGGERJET LESS EXTENSION & TIP

• Can be fitted with any standard TeeJet tip.

| MODEL NUMBER | DESCRIPTION | INLET CONNECTION |
|--------------|----------------------------|----------------------|
| 50800-PP-300 | TriggerJet, Less Extension | 1⁄4" Hose Barb Inlet |
| 50800-PP-406 | TriggerJet, Less Extension | %" Hose Barb Inlet |

Trigger et SPRAY GUNS



22670

The 22670 TriggerJet spray gun kit combines the 22650 TriggerJet spray gun with an extension wand, adapter, and adjustable ConeJet spray tip. Maximum pressure rating is 150 PSI.

- 22650 TriggerJet spray gun with choice of 1/4" or 3/8" hose shank and a 1/4" NPT or BSPT (F) thread inlet connection.
- Trigger lock permits locking gun in an open position for continuous flow (optional).
- 22665 extension wand with choice of 15" or 24" lengths.

Threaded Connection

1⁄4" or 3⁄8" Hose Connection

- 38720-PPB-X8 adjustable ConeJet[®] spray tip with Viton® O-ring.
- Accepts all standard TeeJet spray tips and tip strainers.

mmmm

| MODEL NUMBER | EXTENSION LENGTH | INLET CONNECTION | TIP NUMBER |
|--------------------|------------------|------------------|-----------------------|
| (B)22670-PP-15-1/4 | 15" | ¼" (F) | - |
| 22670-PP-15-300 | 15" | 1/4" Hose Shank | |
| 22670-PP-15-406 | 15" | 3/8" Hose Shank | - |
| (B)22670-PP-24-1/4 | 24" | 1⁄4" (F) | 38720-PPB-X8 |
| 22670-PP-24-300 | 24" | 1/4" Hose Shank | (Standard tip shipped |
| 22670-PP-24-406 | 24" | 3/8" Hose Shank | with TriggerJet) |

(B)=BSPT

HOW TO ORDER

(B)22670-PP-15-1/4

Reference page 177 for additional spray tip information.

The 22650 TriggerJet spray gun is a lightweight spray gun designed for use with backpack, canister or other lowpressure sprayers. The TriggerJet is made of molded polypropylene for excellent chemical resistance and durability.

- Choice of 1/4" or 3/8" hose shank and 1/4" NPT or BSPT (F) thread inlet connection.
- Replaceable diaphragm made of FKM.
- Trigger lock permits locking gun in an open position for continuous flow (optional).
- Maximum operating pressure of 150 PSI.
- Accepts all standard TeeJet spray tips and tip strainers.



| MODEL NUMBER | EXTENSION LENGTH | INLET CONNECTION | TIP NUMBER | | |
|-----------------|------------------|-----------------------------|------------|--|--|
| (B)22650-PP-1/4 | | 1⁄4" (F) | | | |
| 22650-PP-300 | None | 1/4" Hose Shank | None | | |
| 22650-PP-406 | | ³ ∕8" Hose Shank | | | |

(B)=BSPT

HOW TO ORDER

(B)22650-PP-1/4

Reference page 177 for additional spray tip information.



Conclet^{*} ADJUSTABLE SPRAY TIPS

38720-PP

- Provides adjustable spray from solid stream to a hollow cone pattern.
- Made of polypropylene material for excellent chemical resistance.
- Fits any ¹/₁₆"–16 TeeJet® • male thread bodies.
- 30° offset from horizontal incorporated into main tip body.



5500

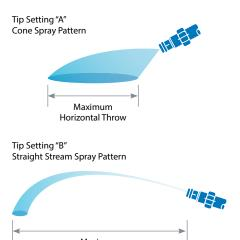
Knurled body of tip rotates through a half turn to provide spray selection from wide angle, finely atomized cone spray to a straight stream spray. Tip settings "A" and "B" represent two extreme points of rotation in tip adjustment. Other sizes available.



5500-PP

The 5500 adjustable ConeJet® tip is also available in a polypropylene version. The polypropylene tip has the same performance characteristics as the brass tip and provides excellent chemical resistance. This tip's light weight makes it well-suited for use on handheld and backpack type sprayers.

O-Ring: EPDM is standard, FKM is optional.



```
Maximum
Horizontal Throw
```

as shown at left for each setting.

| | | | | | LIQU | ID PRES | SURE I | N PSI | | | | |
|-----------------------|-----------------|-------|--------|------|--------|---------|--------|-------|--------|------|---------|--|
| ADJUSTABLE CONEJET | PERFORMANCE | 20 | 20 PSI | | 30 PSI | | 40 PSI | | 60 PSI | | 100 PSI | |
| TIP NUMBER | FERFORMANCE | SET | TING | SET | TING | SET | TING | SET | TING | SET | TING | |
| | | A B | | Α | В | A | В | Α | В | Α | В | |
| | Capacity (GPM) | 0.097 | 0.33 | 0.12 | 0.40 | 0.13 | 0.47 | 0.16 | 0.57 | 0.21 | 0.74 | |
| 38720-PPB-X8 | Spray Angle | 66° | — | 71° | — | 74° | — | 77° | — | 80° | — | |
| | Max. Throw (ft) | 3 | 34 | 3 | 37 | 3 | 38 | 3 | 38 | 4 | 38 | |
| | Capacity (GPM) | 0.15 | 0.49 | 0.18 | 0.60 | 0.20 | 0.69 | 0.24 | 0.84 | 0.31 | 1.1 | |
| 38720-PPB-X12 | Spray Angle | 71° | — | 75° | — | 77° | — | 78° | — | 80° | — | |
| | Max. Throw (ft) | 3.5 | 36 | 4 | 39 | 4 | 40 | 4 | 41 | 4 | 41 | |
| | Capacity (GPM) | 0.20 | 0.68 | 0.24 | 0.81 | 0.28 | 0.92 | 0.34 | 1.1 | 0.42 | 1.4 | |
| 38720-PPB-X18 | Spray Angle | 61° | — | 68° | — | 80° | — | 80° | — | 80° | — | |
| | Max. Throw (ft) | 4 | 38 | 4 | 41 | 4 | 42 | 4 | 42 | 6 | 42 | |
| | Capacity (GPM) | 0.31 | 0.89 | 0.38 | 1.1 | 0.43 | 1.2 | 0.53 | 1.5 | 0.68 | 1.9 | |
| 38720-PPB-X26 | Spray Angle | 77° | — | 82° | — | 84° | — | 86° | — | 86° | — | |
| | Max. Throw (ft) | 4 | 34 | 4.5 | 37 | 5 | 38 | 5.5 | 39 | 6 | 40 | |

| | | LIQUID PRESSURE IN PSI | | | | | | | | | | | |
|---|-----------------|------------------------|------|------|-----------------|------|-----|---------|------|---------|-----|---------|-----|
| ADJUSTABLE | | 20 | PSI | 30 | PSI | 40 | PSI | 60 | PSI | 100 | PSI | 150 PSI | |
| CONEJET TIP NUMBER | PERFORMANCE | SETT | ING | SETT | SETTING SETTING | | ING | SETTING | | SETTING | | SETTING | |
| | | А | В | А | В | А | В | А | в | A | В | А | в |
| | Capacity (GPM) | _ | .049 | .015 | .061 | .017 | .07 | .02 | .086 | .025 | .11 | .028 | .14 |
| 5500-X1 | Spray Angle | _ | _ | 38° | _ | 54° | _ | 71° | _ | 80° | _ | 83° | _ |
| | Max. Throw (ft) | _ | 19 | 1 | 22 | 1.5 | 24 | 1.5 | 26 | 1.5 | 26 | 1.5 | 26 |
| | Capacity (GPM) | .025 | .091 | .03 | .11 | .033 | .13 | .04 | .16 | .05 | .20 | .058 | .25 |
| 5500-X2 | Spray Angle | 40° | — | 60° | — | 68° | — | 75° | — | 80° | — | 83° | — |
| | Max. Throw (ft) | 1.5 | 23 | 1.5 | 26 | 2 | 27 | 2 | 28 | 2 | 28 | 2 | 28 |
| 5500-X3 | Capacity (GPM) | .037 | .13 | .045 | .17 | .05 | .19 | .058 | .23 | .073 | .30 | .088 | .37 |
| 5500-PPB-X3 | Spray Angle | 57° | — | 68° | — | 72° | — | 76° | — | 80° | _ | 82° | — |
| 5500-1-0-25 | Max. Throw (ft) | 2 | 27 | 2 | 30 | 2 | 31 | 2 | 31 | 3 | 31 | 3 | 31 |
| | Capacity (GPM) | .05 | .18 | .058 | .22 | .067 | .25 | .08 | .31 | .10 | .40 | .12 | .49 |
| 5500-X4 | Spray Angle | 61° | — | 70° | — | 73° | — | 77° | — | 80° | — | 81° | — |
| | Max. Throw (ft) | 2.5 | 30 | 2.5 | 33 | 3 | 34 | 3 | 34 | 3 | 34 | 3 | 34 |
| 5500-X5 | Capacity (GPM) | .061 | .21 | .076 | .26 | .082 | .30 | .10 | .37 | .13 | .48 | .15 | .58 |
| 5500-PPB-X5 | Spray Angle | 61° | — | 70° | — | 74° | — | 77° | — | 80° | — | 81° | — |
| 5500 115 x5 | Max. Throw (ft) | 2.5 | 31 | 2.5 | 34 | 3 | 35 | 3 | 35 | 3 | 35 | 3 | 35 |
| 5500-X6 | Capacity (GPM) | .073 | .26 | .087 | .32 | .10 | .37 | .12 | .45 | .15 | .58 | .19 | .71 |
| 5500-PPB-X6 | Spray Angle | 65° | — | 71° | — | 74° | — | 77° | — | 80° | — | 80° | — |
| | Max. Throw (ft) | 2.5 | 32 | 3 | 35 | 3 | 36 | 3.5 | 36 | 3.5 | 36 | 3.4 | 36 |
| 5500-X8 | Capacity (GPM) | .097 | .33 | .12 | .40 | .13 | .47 | .16 | .57 | .21 | .74 | .25 | .90 |
| 5500-PPB-X8 | Spray Angle | 66° | — | 71° | — | 74° | — | 77° | — | 80° | - | 80° | — |
| | Max. Throw (ft) | 3 | 34 | 3 | 37 | 3 | 38 | 3 | 38 | 4 | 38 | 4 | 38 |
| | Capacity (GPM) | .12 | .42 | .15 | .52 | .17 | .60 | .21 | .73 | .26 | .94 | .31 | 1.2 |
| 5500-X10 | Spray Angle | 68° | — | 72° | — | 75° | — | 78° | — | 80° | — | 80° | — |
| | Max. Throw (ft) | 3 | 35 | 3.5 | 38 | 3.5 | 39 | 4 | 40 | 4 | 40 | 4 | 40 |
| 5500-X12 | Capacity (GPM) | .15 | .49 | .18 | .60 | .20 | .69 | .24 | .84 | .31 | 1.1 | .38 | 1.3 |
| 5500-PPB-X12 | Spray Angle | 69° | — | 73° | — | 76° | — | 78° | — | 80° | — | 80° | — |
| | Max. Throw (ft) | 3.5 | 36 | 4 | 39 | 4 | 40 | 4 | 41 | 4 | 41 | 4 | 41 |
| | Capacity (GPM) | .17 | .55 | .20 | .67 | .23 | .78 | .29 | .95 | .37 | 1.2 | .45 | 1.5 |
| 5500-X14 | Spray Angle | 70° | _ | 74° | _ | 76° | _ | 78° | _ | 80° | _ | 80° | _ |
| | Max. Throw (ft) | 3.5 | 37 | 4 | 40 | 4 | 41 | 4 | 41 | 4.5 | 41 | 4.5 | 41 |
| 5500-X18 | Capacity (GPM) | .21 | .69 | .26 | .84 | .30 | .97 | .37 | 1.2 | .47 | 1.5 | .58 | 1.9 |
| 5500-PPB-X18 | Spray Angle | 71° | — | 75° | — | 77° | - | 78° | - | 80° | - | 79° | - |
| | Max. Throw (ft) | 4 | 38 | 4 | 41 | 4 | 42 | 4 | 42 | 5 | 42 | 5 | 42 |
| 5500-X22 | Capacity (GPM) | .26 | .83 | .32 | 1.0 | .37 | 1.2 | .45 | 1.4 | .58 | 1.9 | .70 | 2.3 |
| 5500-PPB-X22 | Spray Angle | 71° | - | 75° | — | 78° | - | 79° | - | 80° | - | 78° | _ |
| 5500-11 0-722 | Max. Throw (ft) | 4 | 39 | 4.5 | 41 | 5 | 42 | 5 | 42 | 5 | 42 | 5 | 42 |
| | Capacity (GPM) | .31 | .98 | .37 | 1.2 | .43 | 1.4 | .53 | 1.7 | .68 | 2.2 | .83 | 2.7 |
| 5500-X26 | Spray Angle | 72° | - | 76° | - | 78° | - | 79° | - | 80° | - | 78° | - |
| | Max. Throw (ft) | 4.5 | 40 | 5 | 42 | 5 | 43 | 5.5 | 43 | 5.5 | 43 | 5.5 | 43 |
| Above data is based on spraying water from a height of about 2.5' with tip tilted about | | | | | | | | | | | | | |

SPRAY GUNS





Typical Shutoff Valve Assembly

VALVES

Top quality hand valves for use with spray nozzles, extensions and handles to suit your application needs. Hand valve assemblies may be made from parts shown on this page. The "typical assembly" shown above includes 4727 handle, 4688 valve, 6671-18 curved extension with swivel body, TeeJet cap and flat spray tip.

AA31

For pressures up to 500 PSI. Comfortable palm fitting gun. For use with any TeeJet



spray tip. 1/4" NPS (M) inlet connection.

Forged brass body and nickel-plated steel trigger. PTFE valve seat and packing, stainless steel valve stem. Also supplied as 31-1/4F with 1/4" NPT (F) inlet connection.

13212 ADAPTER

3/8" NPT (M) outlet, 3/4" garden hose thread inlet for use with 3/8" 36 valve. Brass material.

VALVE HANDLES

(Choice of valve handles for above valves.) Outlet connections are 1/4" NPT (M) to fit 1/4" NPT (F) inlets of all valves shown.

9527

EXTENSION

LENGTH (IN.)

8

18

24

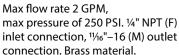
36

48



Choice of 1/4" NPT (F) inlet and outlet, or 3/8" NPT (F) inlet and outlet. Max pressure of 150 PSI. Brass or stainless steel material.

4688 TRIGGER VALVE WITH TRIGGER LOCK



6104 TRIGGER VALVE WITH TRIGGER LOCK



Same as 4688 except with 1/4" NPT (F) inlet and outlet connections. Brass material.

6466 TRIGGER VALVE



Same as 4688, less trigger lock, with extra long trigger. Brass material.

6590 TRIGGER VALVE

Same as 6104, less trigger lock, with extra long trigger. Brass material.



4754 SURE GRIP HANDLE

Brass, rubber-covered, 3/4" garden hose thread (F) inlet connection.



HIGH-PRESSURE

EXTENSION TYPE

& NUMBER

9527-8 9527-18

9527-24

9527-36

9527-48

CURVED EXTENSIONS

9527 for pressures to 1,000 PSI. Fits

models 23H and 31 GunJet spray guns.



STRAIGHT & CURVED EXTENSIONS

4673 and 6671 are for pressures to 125 PSI. 7715 is for pressures to 250 PSI. Fits models 23L and 31 GunJet spray guns and trigger valves. CP4743-TEF inlet gasket for use with 4673, 6671, and 7715 extensions.

| STRAIGHT WITH FIXED BODY | CURVED WITH SWIVEL BODY | CURVED WITH FIXED BODY | EXTENSION LENGTH (IN.) |
|-----------------------------|----------------------------|---------------------------|---------------------------|
| 7715-8 | 4673-8 | 6671-8 | 8 |
| 7715-18 | 4673-18 | 6671-18 | 18 |
| 7715-24 | 4673-24 | 6671-24 | 24 |
| 7715-30 | 4673-30 | 6671-30 | 30 |
| 7715-36 | 4673-36 | 6671-36 | 36 |
| 7715-48 | 4673-48 | 6671-48 | 48 |



22665-PP is for use with 22650-PP TriggerJet spray gun. Maximum pressure rating of 150 PSI. Available in 15" and 24" lengths.

22665-PP



(B)4727 SURE GRIP HANDLE

Brass, rubber-covered, 1/4" NPS (M) inlet connection.



